

Version control with Git for scientists

May 26, 2017
PY Barriat & F. Massonnet

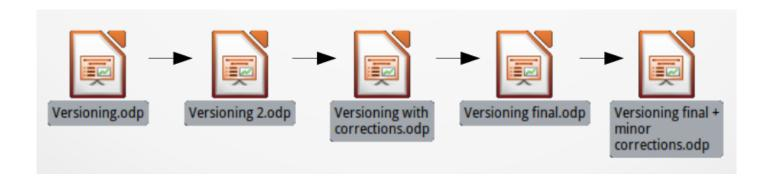
http://www.climate.be:3000/TECLIM/Git_Training



Discuss

How do you manage different file versions?

How do you work with collaborators on the same files?





Notions of code versioning

Track the history and evolution of the project think of it as a series of snapshots (commits) of your code

Benefits:

team work tracking bugs recovering from mistakes

Different usage:

local client-server (SVN) distributed (Git)



What is Git?

Version control system

Manage different versions of files

Collaborate with yourself

Collaborate with other people

Why use Git

"Always remember your first collaborator is your future self, and your past self doesn't answer emails"

→ Christie Balhai



What is Git good for ?

Local

Backup, reproducibility

Dépôt local git log, add, commit, etc.



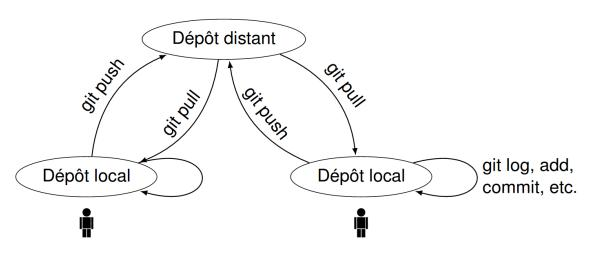
Utilisation locale



What is Git good for ?

Client-Server

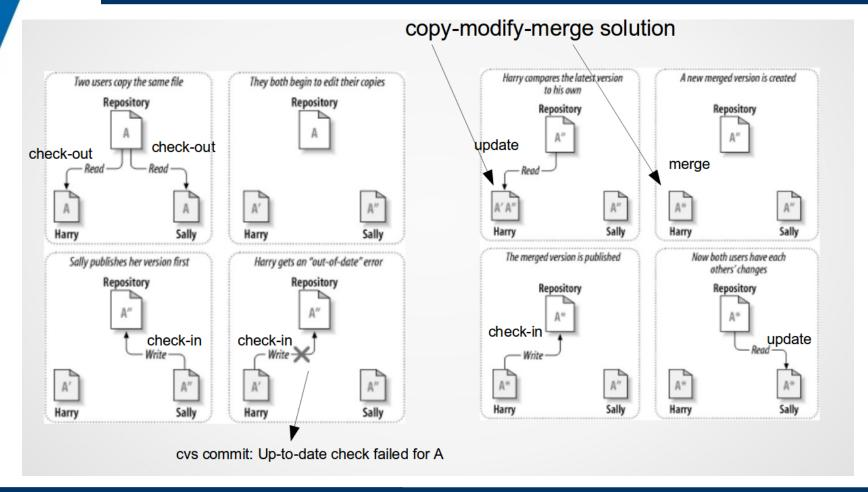
Backup, reproducibility, collaboration



Dépôt commun distant (Gitolite, Redmine, FusionForge, *GitHub*)



Limitation

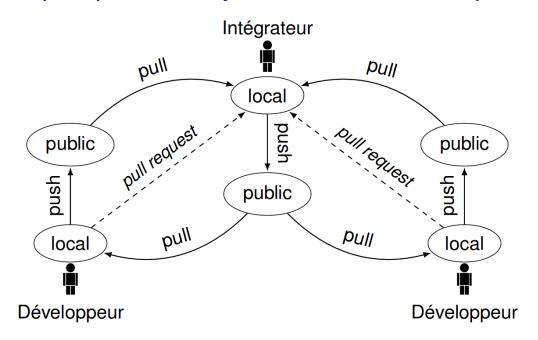




What is GIT good for ?

Distributed

Backup, reproducibility, collaboration, transparency



Utilisation distribuée (GitHub, Linux)



Difference between Git & GitHub?

Git is the version control system service

Git runs local if you don't use GitHub

GitHub is the hosting service, a website

on which you can publish (push) your Git repositories and collaborate with other people

- It provides a backup of your files
- It gives you a visual interface for navigating your repos
- It gives other people a way to navigate your repos
- It makes repo collaboration easy (e.g., multiple people contributing to the same project)
- It provides a lightweight issue tracking system



... and GitLab vs GitHub vs others

GitLab is an alternative to GitHub

GitLab is free for unlimited private projects. GitHub doesn't provide private projects for free

And for ELIC, Gogs does the job

shares the same features (Dashboard, File browser, Issue tracking, Groups support, Webhooks, etc) easy to install, cross-platform friendly, uses little memory, uses little CPU power ... and 100% free



Gogs: http://www.climate.be:3000

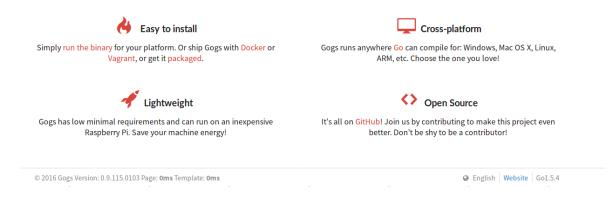
🔓 Sign In



Explore

Gogs - Go Git Service

A painless self-hosted Git service





Simple guide for getting started

Checkout a remote repository

create a local working copy of a remote repository by running the command

git clone http://pbarriat@www.climate.be:3000/TECLIM/Git_Training.git or

git clone ssh://git@www.climate.be:3022/TECLIM/Git_Training.git

Add & commit

You can propose changes (add it to the Index) You can commit these changes to the HEAD

git add <filename>

git commit -m "Commit message"

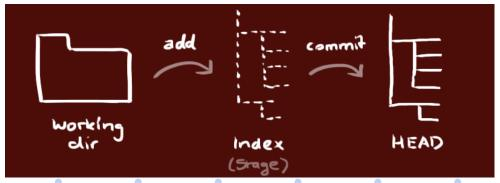


Git workflow

Your local repository consists of three "trees" maintained by git

the first one is your **Working Directory** which holds the actual files

the second one is the **Index** which acts as a staging area and finally the **HEAD** which points to the last commit you've made





Simple guide for getting started

Pushing changes

Your changes are now in the HEAD of your local working copy. To send those changes to your remote repository

git push

Update

to update your local repository to the newest commit, execute

git pull

in your working directory to fetch and merge remote changes.



Replace local changes

In case you did something wrong, which for sure never happens;), you can replace local changes using the command

git checkout -- <filename>

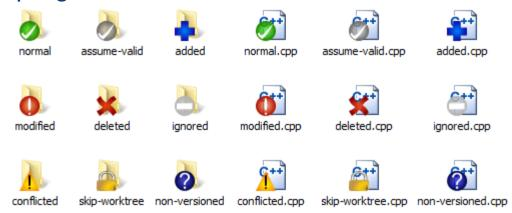
this replaces the changes in your working tree with the last content in HEAD. Changes already added to the index, as well as new files, will be kept



Windows users

How commonly do programmers use Git GUIs instead of the command line?

use programs like SourceTree or TortoiseGit



But, to be familiar with Git, try the command line (clone, push/pull, merge, rebase, log, tag, format-patch/am, bisect, blame, etc).



Simple Git Exercices

First, configure your environment (just once)

(on your laptop, on your ELIC account, etc)

```
git config --global user.name "Your Name"
git config --global user.email "foo@bar.be"
git config --global color.ui auto
git config --global core.editor "vim"
```

git config --list

Now, clone http://www.climate.be:3000/TECLIM/Git_Training
Theses are very simple exercices to learn to manipulate
git. In each folder, simply run ./create.sh and follow the
guide;)